
Sealed Tiny Pushbutton Switches





Agency Approvals

Agency	Agency File Number
c '91 2°us	E42363

Specifications

Specifications					
Contact Rating ²	B contact material: 0.4 VA max. @ 20 V AC or DC max.				
Electrical Life	EP11, EP21 models: 60,000 make-and-break cycles at full load. EP12 models: 30,000 cycles.				
Contact Resistance	Below $20m\Omega$ typ. initial @ 2-4 V DC, 100 mA, for both silver and gold plated contacts.				
Insulation Resistance	10° Ω min.				
Dielectric Strength	1000 Vrms min. @ sea level.				
Operating Temperature	-30°C to 85°C ²				
Solderability	Per MIL-STD-202F method 208D, or EIA RS-186E method 9 (1 hour steam aging).				
Degree of Protection	IP57; Protection against harmful dust deposit, full-scale voltage protection, temporary immersion.				
Packaging	Surface mount switches standard in anti-static tape and reel packaging per EIA 481-3, see page 8 for drawings and reel information. Tape and cover strip are conductive for use near statically sensitive components,				

consult Customer Service Center.

Notes:

- 1. UL Recongized for a maximum of 65 C°
- 2. See Contact Material table for additional ratings

Description

The EP series of sealed tiny pushbutton switches are selected to power applications in the telecommunications and networking industry. The EP's snap-fitting actuator accepts standard caps, and is sealed to protect against solder and cleaning processes – helping ensure it can withstand any harsh environment. Available in thru-hole and surface mount models, EP switches are also RoHS compliant.

Features & Benefits

- Sealed against solder & cleaning processes
- Thru-hole and surface mount models
- Snap-fitting actuator accepts standard caps
- Tape & reel packaging available
- RoHS compliant models available

Applications

- Telecommunications and networking equipment
- Computers and peripherals
- Instrumentation and controls

Materials

Case & Bushing	High temperature material, glass filled nylon 4/6, flame retardant, heat stabilized (UL 94 V-0) on EP11 / EP12 models; glass filled nylon 6/6 on EP21.
Plunger	Thermoplastic polyester or glass filled nylon (UL 94 V-0), with internal o-ring seal. SA surface mount: High temperature material, glass filled LCP (UL 94 V-0).
Switch Support	Brass, matte-tin plated.
Contacts & Terminals	B contact material: Copper alloy, with gold plate over nickel plate. See page 7 for additional contact materials.
Terminal Seal	Ероху

Notes:

Any models supplied with Q, B, P, S, R or G contact material are RoHS compliant. Specifications and materials listed above are for switches with standard options. For information on specific and custom switches, consult

Caution

PC mounting layouts and pads as shown are designed to be compatible with the latest equipment and reflow techniques. Care should be taken in the design and location of PC lands to suit individual needs. Orientation relative to reflow direction may significantly impact solder joint integrity.

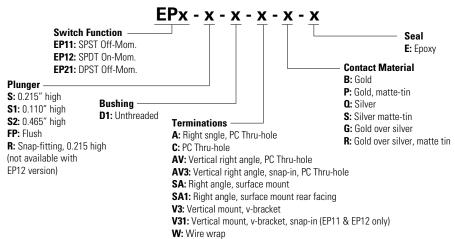


Sealed Tiny Pushbutton Switches



Ordering Number

To order, simply select desired option from each category and place in the appropriate box. For additional options not shown in catalog, consult Customer Service Center. All models are process sealed to withstand machine soldering temperatures and pressure wash cleaning methods.

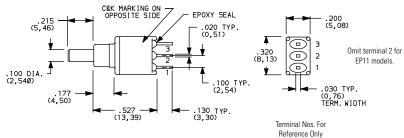


Switch Function

SPDT

		Switch Function		Connected Terminals		
No. Poles	Model No.	POS. 1	POS. 2	POS. 1	POS. 2	Schematic
			C&K marking o	n opposite side		
SP	EP11	OFF	MOM.	OPEN	1-3	SPST 1 T 3
OI .	EP12	ON	WOW.	2-1	2-3	SPDT NC 1 2 (COMM) 3 NO

Dimensions inches (mm)



Part Number Shown: EP12SD1CBE



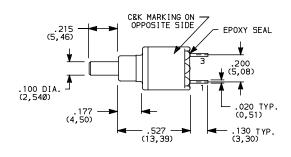
Sealed Tiny Pushbutton Switches

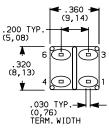


DPST

		Switch Function		Connected Terminals		
No. Poles	Model No.	POS. 1	POS. 2	POS. 1	POS. 2	Schematic
			C&K marking o	n opposite side		
DP	EP21	OFF	MOM.	OPEN	1-3, 4-6	DPST

Dimensions inches (mm)





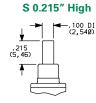
Terminal Nos. For Reference Only

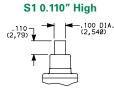
Part Number Shown: EP21SD1CBE

MOM. = Momentary

All models **c Nus** with all options when ordered with G, Q, R or S contact material.

Plunger Dimensions inches (mm)

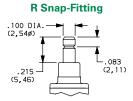








FP & R actuators are not available with EP21 model. R actuators are not available with EP12 model.



Caps available for plunger options, see page 7.

S1 & S2 actuators are not available with EP12 & EP21 models.

Bushing Dimensions inches (mm) D1 Unthreaded



Internal actuator o-ring standard.

Sealed Tiny Pushbutton Switches

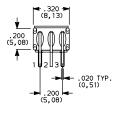


Terminations Dimensions inches (mm) C PC Thru-hole W Wire Wrap SP DP DP SP EPOXY SEAL EPOXY SEAL EPOXY SEAL .030 -.020 THK. (0,51) .020 THK. (0,51) .030 -.030 -.020 THK. (0,51) **PC Mounting** SP and DP -.043 DIA. (1,090) TYP. EP11 - Omit center hole. .200 (5,08) SP and DP

A Right Angle, PC Thru-hole

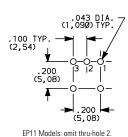
EP12SD1ABE SPDT Dimensions inches (mm)

.249 (6, 32) .249 (6, 32) .249 (6, 32) .330 (3, 18) .313



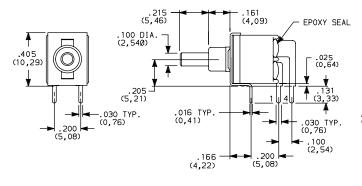
EP11 Models: omit terminal 2.

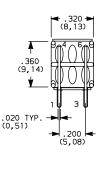
PC Mounting



A Right Angle, PC Thru-hole

EP21SD1ABE DPST Dimensions inches (mm)





.200 TYP. (1,090) TYP. (2,54) .200 TYP. (2,54) .200 TYP. (5,08)

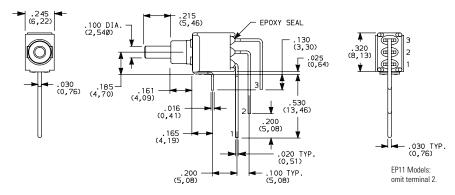
PC Mounting

Sealed Tiny Pushbutton Switches

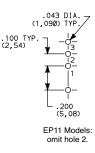


AV Vertical Right Angle, PC Thru-hole

EP12SD1AVBE SPDT Dimensions inches (mm)



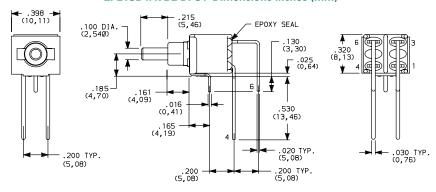
PC Mounting



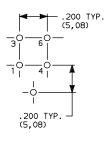
Note: Terminal bend radii and lead-in manufacturing option.

AV Vertical Right Angle, PC Thru-hole

EP21SD1AVBE DPST Dimensions inches (mm)



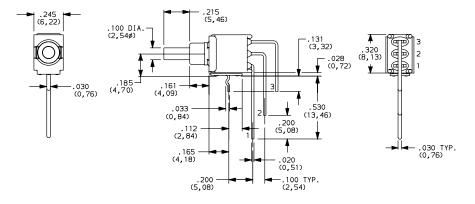
PC Mounting



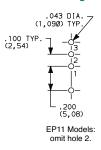
Note: Terminal bend radii and lead-in manufacturing option.

AV3 Vertical Right Angle, Snap-in, PC Thru-hole

EP12SD1AV3BE SPST Dimensions inches (mm)



PC Mounting

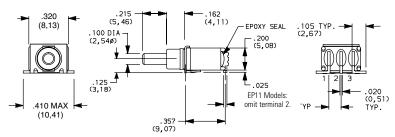


Sealed Tiny Pushbutton Switches




SA Right Angle, Surface Mount

EP12SD1SAPE SPDT Dimensions inches (mm)



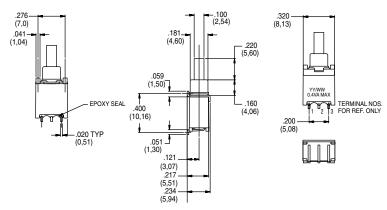
Available with P contact material only. Not Available on DPST models.

PC Mounting

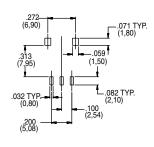


SA1 Right Angle, Surface Mount

EP12SD1SA1BE SPDT Dimensions inches (mm)



PC Mounting

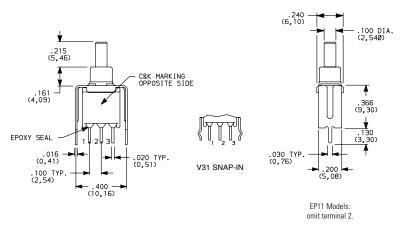


SA1 is only available with B and P contact materials.

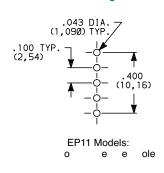
Not Available on DPST models.

V3 Vertical Mount, V-Bracket V31 Vertical Mount, V-bracket, Snap-in

EP12SD1V3BE SPDT Dimensions inches (mm)



PC Mounting

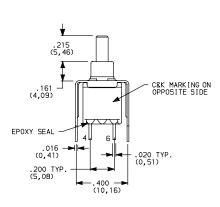


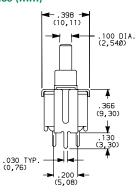
Sealed Tiny Pushbutton Switches

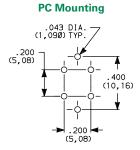


V3 Vertical Mount, V-Bracket

EP21SD1V3BE DPST Dimensions inches (mm)







Contact Material

Option Code	Contact Material	Terminal Plaating	Ratings	
В	Gold ¹	Gold ¹	Low Level/Dry Circuit	0.4 VA max. @ 20 V AC or DC max.
Р	dola.	Matte-Tin ⁶		
Q	Silver ^{4,5}	Silver ⁵	Power	1 amp @ 120 V AC or 28 V DC
S	S	Matte-Tin ⁶	rowei	
G	G Gold over Silver ^{2,3}	Gold ³	Low Level/Dry Circuit or Power	0.4 VA max. @ 20 V AC or DC max. or 28 V DC
R		Matte-Tin ⁶		

Notes:

See Technical Data section of this catalog for RoHS compliant and compatible definitions and specifications.

- 1. Contacts & Terminals: Copper alloy, with gold plate over nickel plate.
- End Contacts: Coin silver, with gold plate over nickel plate.
 Center Contacts & All Terminals: Copper alloy, with gold plateover nickel plate.
- 4. End Contacts: Coin silver, silver plated.
- 5. Center Contact & All Terminals: Copper alloy, silver plated.
 6. Terminals: Copper alloy, with matte tin over nickel plate.

Any models supplied with Q, B P, S ,R or G contact material are RoHS compliant. All models c Nus for 1 amp @ 120 VAC only.

Seal

E Epoxy Seal



Available Hardware

Cap .200 DIA. .155 (3,94) 00 (,5)

Part No. 508101000 White 508102000 Black 508103000 Red Material: Nylon Finish: Gloss Not for use on S1 plunger

Cap

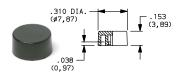
Part No. 465801000 White 465802000 Black 465803000 Red Material: Nylon Finish: Gloss Not for use on S1 plunger

Sealed Tiny Pushbutton Switches



Cap

Compatible with snap-fitting plungers EP11 & EP12 Models. R option only.



Part No.

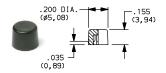
585A01000 White 585A02000 Black 585A03000 Red **Material:** Nylon

Finish: Gloss

Note: Other colors available, consult Customer Service Center.

Cap

Compatible with snap-fitting plungers EP11 & EP12 Models. R option only.

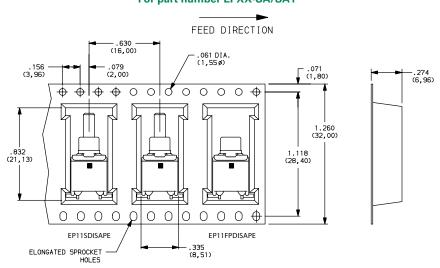


Part No.

785A01000 White 785A02000 Black 785A03000 Red **Material:** Nylon

Finish: Gloss

Tape & Reel For part number EPXX-SA/SA1



Reel Information

Outside Diameter	13.00 (330.0)
Pilot Hole	0.512 (13.0)
Quantity per Reel	600

Disclaimer Notice - Information furnished is believed to be accurate and reliable. However, users should independently evaluate the suitability of and test each product selected for their own applications. Littelfuse products are not designed for, and may not be used in, all applications. Read complete Disclaimer Notice at http://www.littelfuse.com/disclaimer-electronics.

